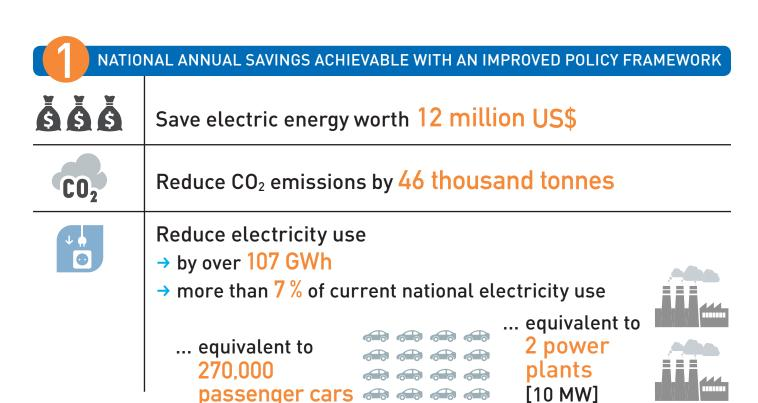
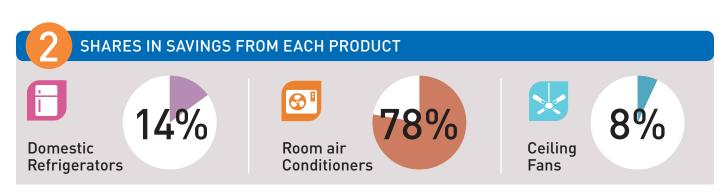


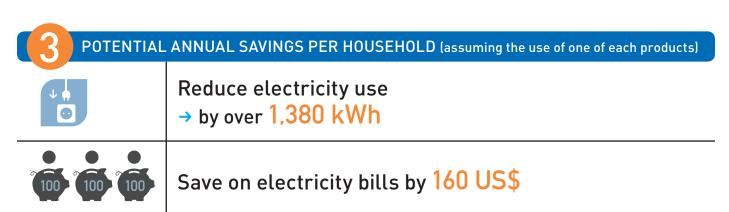
SURINAME

COOL DOWN THE PLANET - HEAT UP YOUR ECONOMY

Energy efficiency improvement for cooling appliances







THE PATHWAY TO ENERGY EFFICIENCY

Country Specific Data and Input Assumptions

for Suriname



| GENERAL INFORMATION | | | | | |
|-----------------------|------------|--|--|--|--|
| | | | | | |
| Population | 534,541 | | | | |
| GDP per capita | 9,376 US\$ | | | | |
| Electrification level | 90 % | | | | |

ACELINE OF CURRENT PROPUCTO

| ELECTRICITY MARKET | |
|---------------------------------|------------------|
| Electricity tariff | 0.115 US\$ / kWh |
| CO ₂ Emission Factor | 0.36 kg / kWh |
| Transmission and | 16 % |
| distribution loss factor | |

| BASELINE OF CORRENT PRODUCTS | | | | | | | |
|------------------------------|----------------|--|----------------------------------|---|--|--|--|
| Product | Price (USD) | Unit Energy Consumption (kWh / year) | Appliance Lifetime (years) | Type of Product | | | |
| Air conditioners | 650 | 2,556 | 12 | Window / wall air conditioner with 3.5 kW (12,000 Btu / hour or 1 ton) cooling capacity | | | |
| Fans | 100 | 88 | 10 | Ceiling fan | | | |
| Refrigerators | 600 | 485 | 15 | 2-door top-mount 300-liter refrigerator-freezer | | | |

METHODOLOGY

The analysis uses CLASP's Policy Analysis Modeling System (PAMS) to forecast the impacts from implementing policies that improve the energy efficiency of new household air conditioners, refrigerators, and ceiling fans. It is assumed policies are implemented in 2020 and saving potentials are from 2030. The potential savings are based on a best-available technology scenario, including all expenditures associated with purchase and use of the product.

ASSUMPTIONS AND DATA SOURCES

- Population and GDP per capita data (2012) comes from the World Bank.
- **Electrification level** was provided by country representatives (when available) and the International Energy Agency (IEA).
- **Market size** was determined by data provided by country representatives (when available); industry partners; International Copper Association (ICA); UN Comtrade database; Inter-American Development Bank; household penetration forecasts generated by PAMS from population, climate, and macroeconomic indicators.
- Baseline price, unit energy consumption (UEC), appliance lifetime were provided by country representatives (when available); industry partners; ICA; and Lawrence Berkeley National Laboratory. The business-as-usual scenario assumes a 1 per cent annual improvement in UEC.
- Electricity tariff was provided by country representatives (when available); IEA; and internet research.
- Transmission and distribution loss factor is a regional average calculated from electricity production and consumption data published by the International Energy Agency (IEA).
- CO₂ Emission Factor was provided by UNEP and extrapolations were made by CLASP for seven small island nations.
- Consumer discount rate was derived from the Human Development Index, United Nations Development Programme (2012). The rate varies by country from 7% to 13%, with less developed countries having higher rates.















SURINAME



ENERGY EFFICIENCY POLICY ASSESSMENT For cooling appliances

DOMESTIC REFRIGERATORS Policy Policy type Mandatory In force in place or voluntary Energy efficiency standards No Supporting policies No Monitoring, verification No and enforcement Environmentally No sound management

No information available.

ROOM AIR CONDITIONERS Policy Policy type Mandatory In force in place or voluntary Energy efficiency standards No Under N/ASupporting policies Comparative label Mandatory development Monitoring, verification Yes Verification Voluntary N/Aand enforcement Environmentally No sound management

Comment: No information available.

Comment:

CEILING FANS

| | Policy in place | Policy type | Mandatory or voluntary | In force |
|--|--------------------|-------------|---------------------------|----------|
| Energy efficiency standards | No | | | |
| Supporting policies | | | | |
| Monitoring, verification and enforcement | | | | |
| Environmentally sound management | | | | |

Comment: No information available.